

FAS Location

Take your marketing targeting to a new level by homing in on your ideal customer and where they live.

Experian's Financial Affluence Segmentation (FAS) solution provides a comprehensive description of credit-active South African individuals and their behaviour.

Understanding your target audiences through segmentation is only the first step in engaging with these audiences. Our FAS solution segments the South African population into 6 Groups and 30 Types. These segments are based on common financial, risk profile and lifestyle characteristics. The next step is understanding where your ideal audience is situated.

Experian's FAS Location solution allows you to select your ideal segment based on their FAS profiles and/or area to get insights into the population at a more granular level. Understanding the distributions of your ideal customers in an area is a significant benefit for targeted advertising, marketing and sales strategies. Knowing your customer is one piece of the puzzle; but knowing where that customer is will give you the advantage above the rest.

In comparison to other existing segmentation models, FAS and FAS Location offer a complete view of your general customer base as well as a deep dive into their specific characteristics.



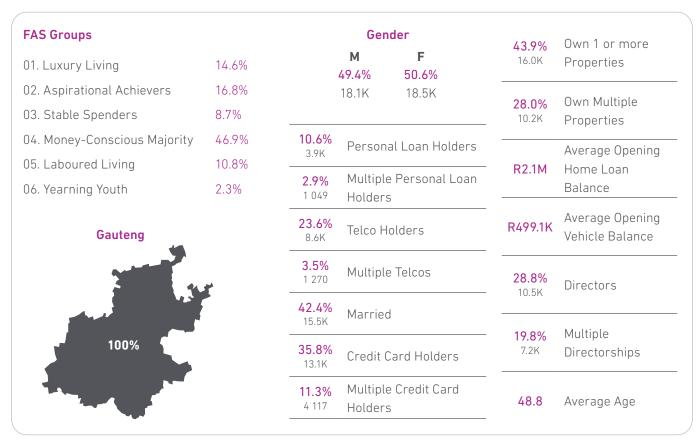




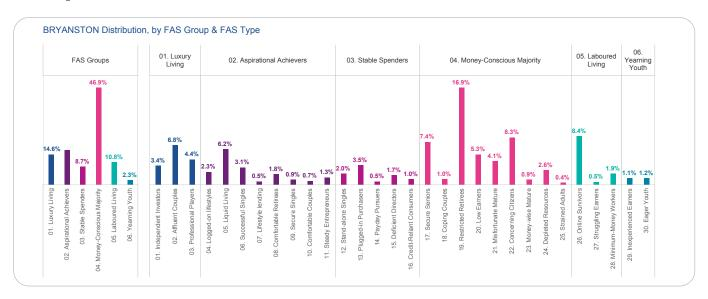
What FAS Location looks like

Accessible through Tableau or through reports generated by Experian, your business can explore the specific characteristics of any suburb in South Africa.

The example below is a live representation of Bryanston in Johannesburg, providing a general snapshot of the area with information on gender, age, property ownership, home and vehicle finance, directorship, and more.

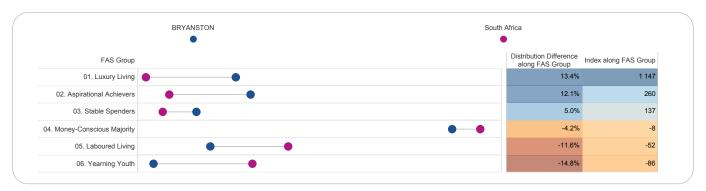


Furthermore, FAS Location breaks down those groups into the 30 FAS subtypes, giving you a more detailed look at the distribution of the area's population. This allows you to make better business decisions, especially for targeted marketing.



FAS Location

With FAS Location, you can continue to explore the groups or types at an even more granular level to discover actionable insights. This tool allows you to take a deep dive into the individual characteristics of a FAS group or type as well as compare them to the greater South African population.



FAS Groups

The table below provides just a few of the characteristics of the 6 FAS Groups. Our segmentation solutions are able to provide many more insightful details.













	Group 1	Group 2	Group 3	Group 4	Group 5	Group 6
	Luxury Living	Aspirational Achievers	Stable Spenders	Money- Conscious Majority	Laboured Living	Yearning Youth
Ave. monthly income	R59 000	R27 400	R13 000	R7 700	R4 800	R4 600
Age range	25-65	25-65	20-45	40-75	25-40	< 30
% owns 1 property	54%	43%	10%	23%	3%	0.59%
% has vehicle finance	91%	74%	33%	9%	2%	1%
% that shop online	12%	32%	22%	13%	10%	12%

For more detailed information and descriptions of the FAS Groups and Types, please download the FAS Brochure.

Download FAS Brochure

Key Benefits

- You can now determine the type and affluency of a customer walking into your branches. This will allow you to:
 - Manage stock or product based on your ideal client in an area.
 - Confidently shift the appropriate stock between branches when necessary.
 - Place targeted marketing material in stores and offer promotions tailored to the area's demographics.
- Maximise return on investment for above the line marketing strategies like billboards with strategic placement based on the area's population demographics.
- Area- and population-specific targeted advertising for both traditional and digital marketing.
- Determine which areas would be the best location for your next branch.
- Use insights from FAS Location to explain why some branches perform better than others, e.g. as an additional view in a branch profitability analysis.

Who should be using FAS Location?

Some of the applications for FAS Location include:

- Marketing Agencies or in-house teams This tool offers multiple marketing applications such as tailoring marketing messages and designs depending on the demographics of an area or pinpointing marketing campaign audiences.
- Retailers Better manage your stock to suit the needs of your area and target walk-in traffic with relevant, tailored advertising.
- Banks or Insurers Advertise various credit or insurance products depending on area needs, ideal client and income ranges.
- Telcos Understand the different demands for prepaid vs post-paid products depending on area needs and customer affordability.

Contact our Consumer Insights division to find out how FAS Location could work for your business needs by emailing us at ConsumerInsights@Experian.com

Data sources disclaimer:

Experian's FAS Location returns insights on an area's demographics based on aggregated data only. FAS Location does not return any personal information. The aggregated data returned by FAS Location is not an indication of any individual's risk or affordability and should not be used as a deciding factor when offering credit or other related products to an individual. The user of FAS Location bears the onus of conducting the applicable affordability assessments on an individual prior to extending credit or other related products or services.

